## DEPARTMENT OF HEALTH

#### Overdose Mortality Data in Minnesota March 26, 2025- OAR

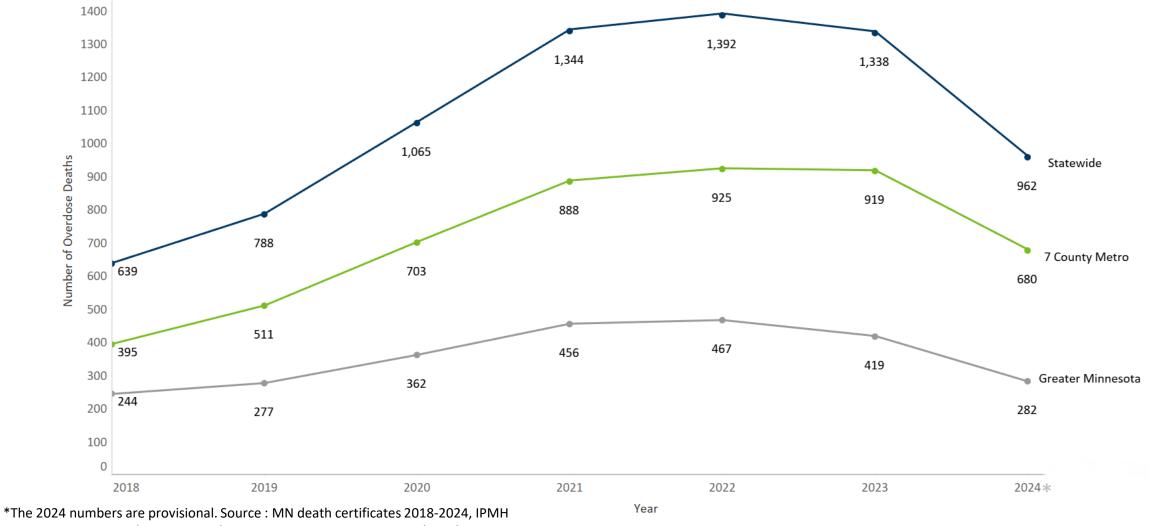
Mary DeLaquil, Epidemiologist

Injury Prevention and Mental Health Division

## Overdose Fatality Data from Death Certificates

Includes all in deaths in Minnesota

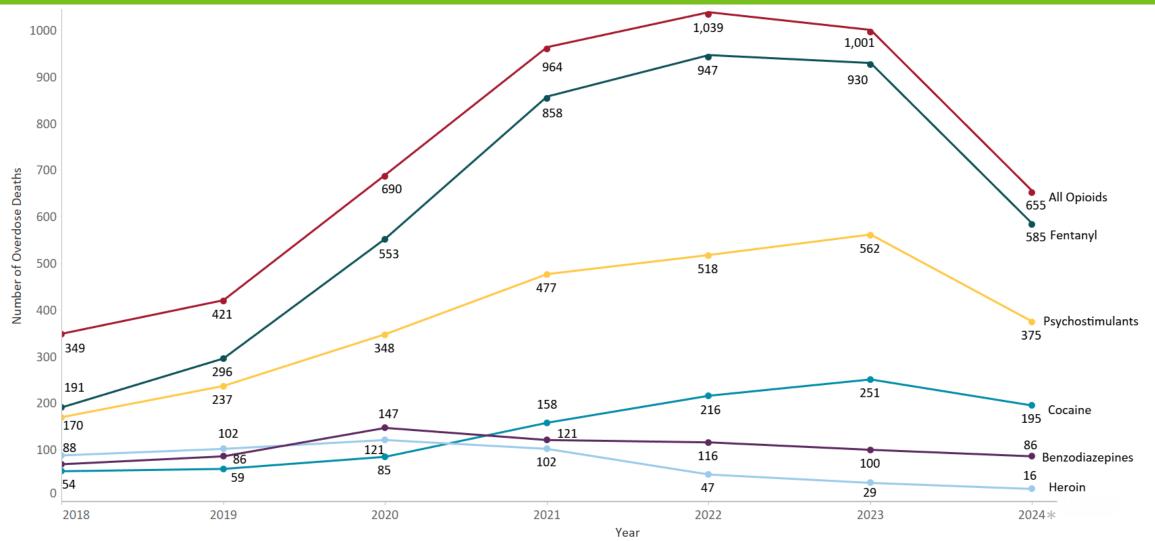
#### **Drug Overdose Deaths** Significant decreases expected across the state in 2024



7-County Metro = Anoka, Carver, Dakota, Hennepin, Ramsey, Scott and Washington Questions? Mary.DeLaquil@state.mn.us



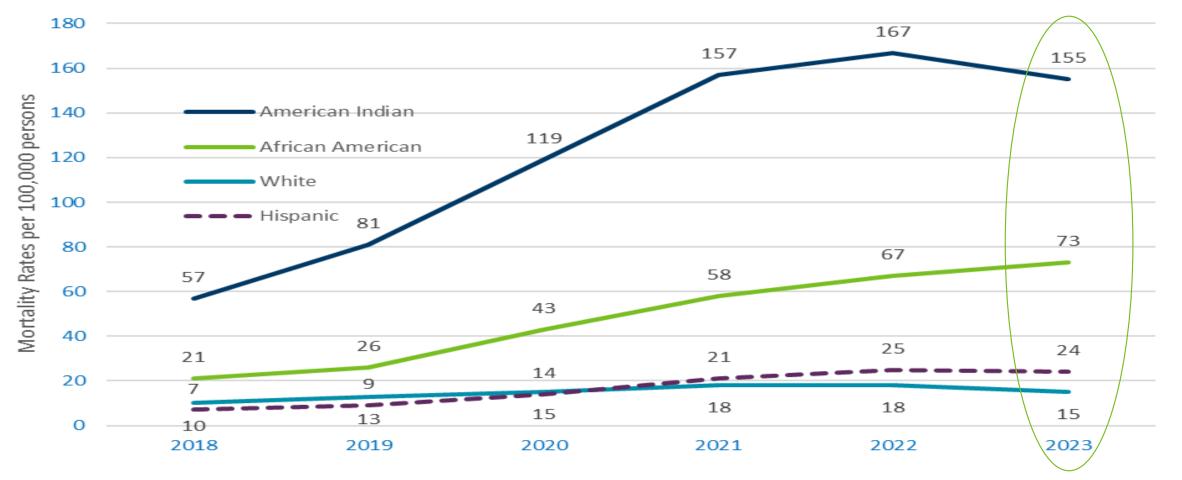
#### **Drug Overdose Deaths** Psychostimulant-involved overdose deaths decreased in 2024



\*The 2024 numbers are provisional. Source : MN death certificates 2018-2024, IPMH Categories are NOT exclusive Questions? Mary.DeLaquil@state.mn.us

#### DEPARTMENT OF HEALTH

#### Overdose mortality rates for Black/African Americans and Hispanics increased while Native Americans and Whites saw slight decline in 2023 data

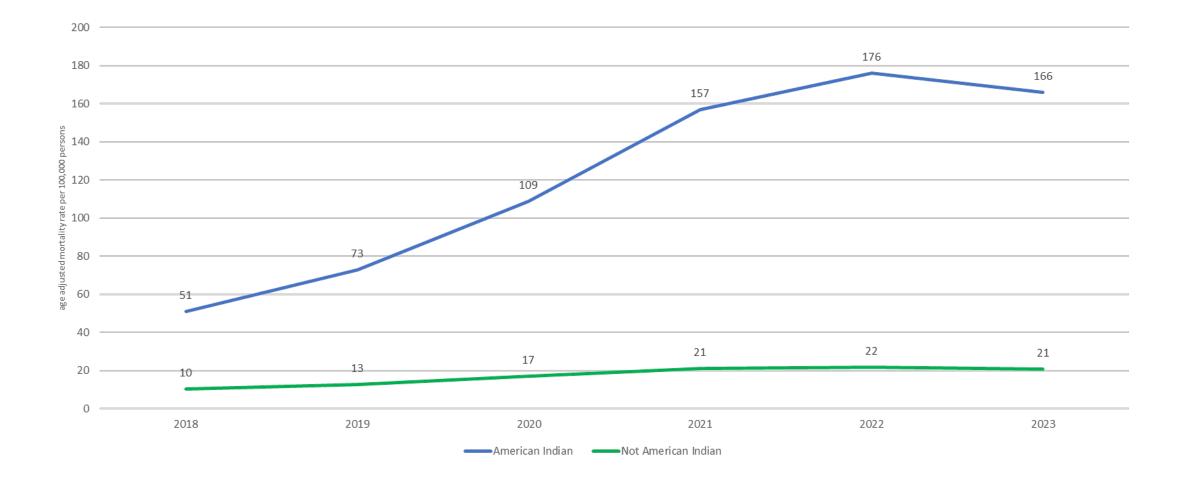


SOURCE: Minnesota death certificates, IPMH 2018-2023

\*NOTE: <u>Rates for Hispanic ethnicity cannot be directly compared to race rates</u> Questions –Mary.DeLaquil@state.mn.us



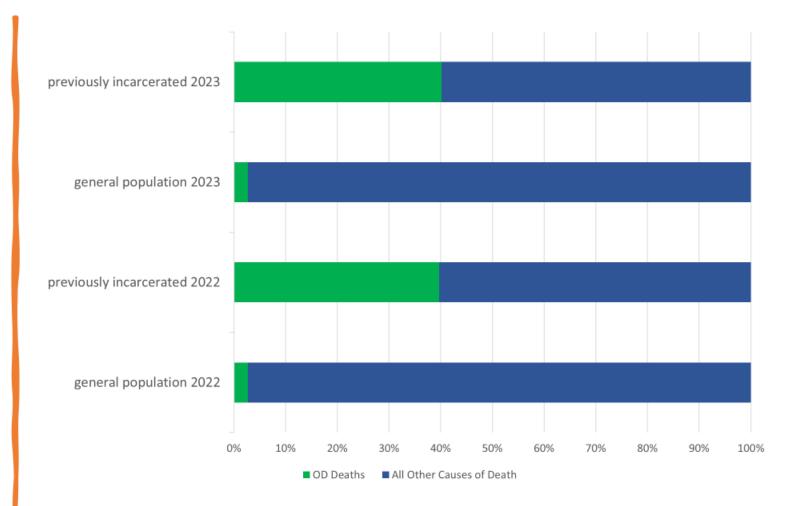
#### In 2023, American Indians were 8 times more likely to die of an overdose than all other races combined in Minnesota





SOURCE: Minnesota death certificates, IPMH , MDH, 2018-2023

Overdose deaths account for 40% of all deaths among previously incarcerated individuals, compared to less than 3% in Minnesota's general population



Source: MDH Death Certificates 2022-2023, DOC Release from Incarceration 2010 - 2022 Questions? Mary.DeLaquil@state.mn.us



### The SUDORS system and it's data

- Purpose provide circumstantial and granular overdose mortality data to assist datadriven case reviews, prevention efforts, policy proposals and grant writing
- State Unintentional Drug Overdose Reporting System (SUDORS) has been active in Minnesota since July 2017
- SUDORS includes de-identified case level data on all unintentional & undetermined occurrent overdose deaths in Minnesota starting in 2019. <u>Narrower in scope</u> than death certificate data which includes all manners of death
- Please contact your SUDORS state administrator, Mary DeLaquil, (mary.delaquil@state.mn.us) with questions and data requests
- The MDH SUDORS web site is the portal for dissemination of SUDORS information. https://www.health.state.mn.us/communities/opioids/data/sudors.html



### Opioids were involved in most overdose deaths in 2023, Narcan was administered only 27% of the time

	2019	2020	2021	2022	2023
<b>Total Overdose Deaths</b>	641	956	1,240	1,291	1,259
Opioid Involved	478	766	1,052	1,062	1,032
Bystander Present	336	621	709	787	745
Naloxone Administered	153	257	265	347	341



An overdose death following a recent release from a facility indicates intervention points, 2019-2023

	2019	2020	2021	2022	2023
Jail or Prison	21	20	26	35	58
Hospital	41	47	102	86	90
Psychiatric Hospital	2	2	4	5	3
Substance Use Treatment Facility	11	14	31	28	29



# IMF and methamphetamine is present in the majority of SUDORS overdoses statewide, 2019-2022

SYMMULANTS 20 29 30 33   IMFS AND COCAINE 24 30 77 110 138   IMFS AND HEROIN 57 73 54 21   IMFS AND METHAMPHETAMINE 69 109 200 259 300   IMFS, NO OTHER OPIOIDS OR 98 224 374 407 110   IMFS, NO OTHER OPIOIDS OR STIMULANTS 55 55 156   IMFS, COCAINE, AND METHAMPHETAMINE 51 128 259 140   METHAMPHETAMINEAUTH NO OTHER 73 124 129 140 151   NO OPIOIDS OR STIMULANTS 51 124 129 140 151   NO OPIOIDS OR STIMULANTS 44 43 51 42 57   RESORB TO STIMULANTS 64 71 54 54   RESORB TO STIMULANTS 64 71 54 54		2019	2020	2021	2022	2023
IMFS AND HEROIN 57 73 54 21   IMFS AND METHAMPHETAMINE 69 109 220 259 306   IMFS WITH NO OTHER OPIOIDS OR STIMULANTS 98 224 374 407   IMFS, NO OTHER OPIOIDS OR STIMULANTS 55 510 28 25 41   IMFS, COCAINE, AND METHAMPHETAMINE 5 10 28 25 41   METHAMPHETAMINE, NO OTHER OPIOIDS 51 129 146 153   NO OPIOIDS OR STIMULANTS 51 42 57   NO OPIOIDS OR STIMULANTS 44 43 51 42 57   PRESCRIPTION OPIOIDS, NO OTHER 64 71 54 54		20	29	30	33	
IMFS AND METHAMPHETAMINE 69 109 220 259 306   IMFS WITH NO OTHER OPIOIDS OR 98 224 374 407   IMFS, NO OTHER OPIOIDS OR STIMULANTS 5 10 28 25 41   IMFS, COCAINE, AND METHAMPHETAMINE 5 10 28 25 41   METHAMPHETAMINE WITH NO OTHER 73 124 129 146 153   NO OPIOIDS OR STIMULANTS 44 43 51 42 57   PRESCRIPTION OPIOIDS, NO OTHER 64 71 57 54	IMFS AND COCAINE	24	30	77	110	138
IMFS WITH NO OTHER OPIOIDS OR 98 224 374 407   IMFS, NO OTHER OPIOIDS OR STIMULANTS 5 10 28 25 41   IMFS, COCAINE, AND METHAMPHETAMINE 5 10 28 25 41   METHAMPHETAMINE WITH NO OTHER 73 124 129 146 153   METHAMPHETAMINE, NO OTHER OPIOIDS 5 5 153   NO OPIOIDS OR STIMULANTS 44 43 51 42 57   PRESCRIPTION OPIOIDS, NO OTHER 64 71 54 54	IMFS AND HEROIN	57	73	54	21	
STIMULANTS98224374407IMFS, NO OTHER OPIOIDS OR STIMULANTS356IMFS, COCAINE, AND METHAMPHETAMINE510282541METHAMPHETAMINE WITH NO OTHER OPIOIDS OR STIMULANTS73124129146153METHAMPHETAMINE, NO OTHER OPIOIDS OR STIMULANTS5514257NO OPIOIDS OR STIMULANTS4443514257PRESCRIPTION OPIOIDS WITH NO OTHER OPIOIDS OR STIMULANTS64715754PRESCRIPTION OPIOIDS, NO OTHER55545455	IMFS AND METHAMPHETAMINE	69	109	220	259	306
IMFS, COCAINE, AND METHAMPHETAMINE 5 10 28 25 41   METHAMPHETAMINE WITH NO OTHER 73 124 129 146 153   METHAMPHETAMINE, NO OTHER OPIOIDS   153   NO OPIOIDS OR STIMULANTS 44 43 51 42 57   PRESCRIPTION OPIOIDS, NO OTHER 64 71 54 46		98	224	374	407	
METHAMPHETAMINE WITH NO OTHER OPIOIDS OR STIMULANTS 73 124 129 146   METHAMPHETAMINE, NO OTHER OPIOIDS OR STIMULANTS ** ** ** 153   NO OPIOIDS OR STIMULANTS 44 43 51 42 57   PRESCRIPTION OPIOIDS, NO OTHER 64 71 57 54   PRESCRIPTION OPIOIDS, NO OTHER ** ** ** **	IMFS, NO OTHER OPIOIDS OR STIMULANTS					356
OPIOIDS OR STIMULANTS73124129146METHAMPHETAMINE, NO OTHER OPIOIDS OR STIMULANTS5053153NO OPIOIDS OR STIMULANTS4443514257PRESCRIPTION OPIOIDS WITH NO OTHER OPIOIDS OR STIMULANTS64715754PRESCRIPTION OPIOIDS, NO OTHER555456PRESCRIPTION OPIOIDS, NO OTHER555456	IMFS, COCAINE, AND METHAMPHETAMINE	5	10	28	25	41
OR STIMULANTS4443514257NO OPIOIDS OR STIMULANTS64715754PRESCRIPTION OPIOIDS WITH NO OTHER OPIOIDS OR STIMULANTS64715754PRESCRIPTION OPIOIDS, NO OTHER555456		73	124	129	146	
PRESCRIPTION OPIOIDS WITH NO OTHER 64 71 57 54   OPIOIDS OR STIMULANTS 64 71 57 54   PRESCRIPTION OPIOIDS, NO OTHER 55 46						153
OPIOIDS OR STIMULANTS64715754PRESCRIPTION OPIOIDS, NO OTHER46	NO OPIOIDS OR STIMULANTS	44	43	51	42	57
46		64	71	57	54	
						46



#### Overdose data resources at MDH <u>Monthly Fatal Overdose Snapshot - MN Dept. of Health</u> (state.mn.us)

#### MONTHLY DRUG OVERDOSE DEATHS SNAPSHOT

#### Suspected\*\* overdose deaths compared to the previous year (January-February of each year) **FEBRUARY 2025** 1400 **SNAPSHOT** 1200 Suspected overdose death totals (Jan.-Feb.) SUSPECTED Number of Deaths 1000 **OVERDOSE** Percent change: DEATHS 800 Compares suspected 600 overdose death totals COMPARED TO from Jan.-Feb. of 400 each year. FEBRUARY 2024 211 SUSPECTED 165 157 144 6/ 200 **OVERDOSE** DEATHS 0 2022 2023 2024 2025



\*Provisional and confirmed death certificate data are subject to change as cases are finalized.

**FEBRUARY** 

2025

\*\*Suspected deaths are an early indicator of the data in recent months. These cases are awaiting further investigation and confirmation by Medical Examiners in Minnesota.

Report published March 2025

For additional information contact health.drugodepi@state.mn.us





## Thank you!

Please reach out with any overdose data questions.

mary.delaquil@state.mn.us